

## **Product Guide**

September 2008



## IBM System x3850 M2 / x3950 M2

## Architecture Overview

#### **CONTENTS**

Architecture Overview	1
Key Highlights	2
Key Features	3
Key Options	11
x3850/x3950 M2 Images	12
x3850/x3950 M2 Specs	14
The Bottom Line	16
For More Information	19
Legal Information	19

# Outstanding performance, superior mainframe-like reliability, and fault-tolerant memory characteristics

IBM® has been designing and implementing chipsets under the X-Architecture ™ name since 2001. eX4 technology represents the fourth generation of products based on the same design principle IBM began with in 1997: to offer systems that are expandable, offer "big iron" reliability, availability, and serviceability (RAS) features, with extremely competitive price/performance on an Intel® Xeon® processor-based system.

The eX4 technology is primarily designed around three major workloads. These workloads are database servers, server consolidation using virtualization services, and Enterprise Resource Planning (application and database) servers.

If you are adopting industry-standard Xeon EM64T servers for running business critical applications, the systems that run these applications need the type of technology designed into IBM's eX4 technology systems. The eX4 chipset represents a \$100M+ investment in designing a flagship offering that can harness the power of 4-socket-and-up 64-bit x86 (x64) Xeon processors. The eX4 design includes two 4U 4-socket rack-optimized chassis (x3850 M2 and x3950 M2) with the ability to scale up to 16 sockets and up to 96 cores. In fact, you can start with a single-node x3850 M2 chassis, and by adding a ScaleXpander Option Kit, you can turn it into an x3950 M2, ready to expand into a multi-node configuration providing more flexibility in deploying your scalable solution than ever before.

The x3850 M2 now offers *selected* models **integrated** with **VMware ESXi 3.5 preloaded** on an **IBM 4GB USB 2.0 Flash Key**. It operates in a diskless configuration, offers a smaller memory footprint, extremely high performance, and stronger security, making getting a system up and running in a virtualized environment faster and easier than ever before.

IBM X-Architecture pioneered XpandOnDemand <sup>™</sup> ("pay as you grow") scalability, which allows chassis to be simply cabled together to form larger scale-up systems. This unique capability allows IBM to sell a large SMP (symmetric multiprocessing) system at entry price points. Other Intel OEMs can't match this capability. If they offer a 16-socket product at all, they require you to start out with a 16-socket chassis, whether you'll ever grow into it or not. With XpandOnDemand, you can start small, with a 4- or 8-socket configuration, and later expand as your needs change, without requiring you to buy more than you need up-front or throw away parts later as you expand.

IBM's eX4 technology-based systems are the ideal solution for scale-up database-serving applications on Microsoft Windows with Microsoft SQL Server or IBM DB2, as well as Linux with Oracle 9i RAC and 10g, or IBM DB2. Database hosting demands ultimate server reliability features, and once installed, they grow and grow. The eX4 design offers two strong selling arguments against the competition: lower initial purchase price, and potentially much lower long-term TCO.

Another strong application area for the eX4-based systems is enterprise server consolidation activities. Larger servers have more processor, memory and I/O resources, which make maximum use of any applicable virtual machine software licensing fees and deliver superior system utilization levels. The name of the game in consolidation activities is to deploy the fewest new servers possible and help IT staff manage more images with the same or fewer overall people.

One of the fastest growing application areas for eX4-based systems is ERP workloads, including SAP and Oracle. eX4-based systems can offer considerable savings over UNIX deployments, using our certified solution stacks on either Windows or Linux.

The **4-socket** eX4 servers are designed to protect your data with high performance, high reliability, and high availability. They support the latest **six-**, **quad-** and **dual-core** Intel<sup>®</sup> **Xeon**<sup>™</sup> processors, designed with high-performance **quad 1066MHz** front-side buses (FSB), **64-bit extensions** (**EM64T**), and either **8MB** (**dual-core**); **4MB**, **6MB**, or **8MB** (**quad-core**); or **9MB** of **L2** cache; **8MB**, **12MB** or **16MB** (**six-core**) of **L3** cache, and up to **256MB** of **L4** cache *per chassis* (all models), to help provide you with the computing power you need to match your

business needs and growth. In addition, the x3850 M2 and x3950 M2 use industry-standard DDR II memory with ChipkiII<sup>™</sup> ECC (Error Checking and Correcting) protection—for high performance and reliability and lower energy consumption than fully buffered memory. For even higher levels of availability, the eX4 servers also offer Memory ProteXion<sup>™</sup>, memory scrubbing, and selectable memory mirroring. A dual-port integrated high-speed Gigabit Ethernet controller with TOE (TCP Offload Engine) is standard, as are seven high-performance PCIe x8 adapter slots (two of them hot-plug).

The x3850 M2 and x3950 M2 offer industry-leading scalability, including **quad-processor** support (upgradeable to **16 processors/96 cores**), up to **256GB** of memory *per chassis* (upgradeable to **17B** overall), **256MB** of **L4** cache *per chassis* (upgradeable to **17B**), and up to **four 2.5-inch** internal high-performance **Serial-Attach SCSI** (SAS) **hot-swap** hard disk drives with an internal storage capacity of **587.2GB** *per chassis* (up to **16** drives and **2.3TB** overall). Hardware-based **RAID-0/1** support is standard. An optional IBM **ServeRAID-MR10k** SAS RAID controller adds **256MB** of battery-backed cache to the onboard controller to provide **five additional** RAID levels, including **RAID-10/5/50/6/60**. The **4U** size of the chassis helps you maximize your rack investments. Up to **10** of these chassis can be installed in a single 42U rack, for a total of up to **40** processors, **70** PCle slots (**20** of them hot-plug), and **40** HDDs, offering an ideal balance of performance, storage and I/O slots per rack. Optional Advanced Connectivity Technology (**ACT**) interconnect cabling helps reduce cable clutter and cost and minimizes installation time when interconnecting many rack-mounted servers.

Standard in both the x3850 M2 and the x3950 M2 is the Remote Supervisor Adapter II that communicates with the Baseboard Management Controller (BMC) to enable the user to manage and control the server easily—both locally and remotely. This high level of manageability is designed to help keep management costs down and the system up. The dropdown light path diagnostics panel enables quick servicing of the system if a problem develops. These advanced features help maximize network availability by increasing uptime, as do hotswap/redundant HDDs, power and fans; Active Memory temperature-controlled fans with Calibrated Vectored Cooling (IPMI 2.0 support, including highly secure remote power control and Serial over LAN; as well as text- and graphics-console redirect over LAN.

With the inclusion of unique IBM service and support features such as **IBM Systems Director**, **IBM Systems Director Active Energy Manager™ for x86** (formerly known as PowerExecutive), and **IBM ServerGuide**<sup>™</sup>, the x3850/x950 M2 is designed for maximum uptime.

If you need a balance of high-performance four-socket processing, scalability beyond eight sockets, and large I/O capacity in a rack-dense environment, these are the ideal systems.

## Key Highlights

#### eX4 Design Features

eX4 design offers numerous features per chassis to boost performance and reduce product and operating costs:

- Support for up to four Intel Xeon processors with four 1066MHz front side buses and 4MB-to-16MB of integrated Level 2 cache (model dependant), 8MB, 12MB, or 16MB of external L3 cache (model dependant), Intel VT technology, and Intel EM64T technology
- Supports Xeon six-core, quad-core or dual-core processors (scalable to 16 processors and 32-to-96 cores, using the ScaleXpander Option Kit)
- A built-in 'snoop' filter to lower the amount of inter-processor communication needed in an SMP system
- Fast PC2-5300 DDR II ECC memory with Chipkill error correction, Memory ProteXion<sup>™</sup>
  (redundant bit steering), memory scrubbing, selectable memory mirroring, and hotadd/hot-swap memory protection provides speed and high availability
- Seven 64-bit high-speed (4Gbps) PCle x8 adapter slots offer investment protection by supporting high-performance adapters, such as 10Gb Ethernet, Fibre Channel and InfiniBand cards; the two Active<sup>™</sup> PCle hot-plug slots help increase system availability
- Up to 587.2GB of internal SAS storage using four 2.5-inch HDDs per chassis (scalable to 2.3TB using the ScaleXpander Option Kit)
- Baseboard Management Controller (BMC) and Remote Supervisor Adapter II standard
- Support for an optional ServeRAID-MR10k RAID controller that supports RAID-0/1/10/5/50/6, and 60

#### IBM System x3850 M2-specific

- A 4U rack-optimized model (expandable to 16U using a ScaleXpander Option Kit and three additional chassis)
- Installing the ScaleXpander Option Kit turns the x3850 M2 into an x3950 M2 (including a new bezel, cable management arm, and scalability "key")
- 4GB USB 2.0 Flash Key with VMware ESXi preinstalled (in selected models)

#### IBM System x3950 M2-specific

- ScaleXpander Option Kit standard
- Offers physical partitioning at four-socket granularity allowing you to run multiple
  operating systems on the same integrated hardware
- Support for up to two ServeRAID-MR10k options if a multi-chassis configuration is used

## Key Features

## **High-Performance Xeon Processors**

The x3850 M2 and x3950 M2 ship with **two** high-performance Intel **Xeon** processors, and support up to **four**, allowing you to upgrade as business needs require. The eX4 servers also go a step further by allowing you to add additional nodes (chassis) to increase the number of sockets from **4** to as many as **16** (using **four** total chassis). (The **ScaleXpander Option Kit** converts a 4-socket x3850 M2 into an ultra-expandable x3950 M2.) With multiple chassis, you can use physical partitioning to segment the one physical server into multiple logical servers for virtualization.

Processors can be added or replaced through the top cover of the system. The system offers a choice of processor clock rates, FSB speeds and power draw:

- 130W six-core Xeon processor model X7460 at 2.67GHz, with 64-bit extensions, low power draw per core (21.67W), quad 1066MHz FSBs, 9MB of L2 processor cache (3 x 3MB; 1.5MB per core), and 16MB of shared L3 cache
- 130W quad-core Xeon processor model X7350 at 2.93GHz, with 64-bit extensions, 32.5W per core of power draw, quad 1066MHz FSBs, and 8MB of L2 cache (2 x 4MB; 2MB per core)
- 90W six-core Xeon processor model E7450 at 2.4GHz, with 64-bit extensions, extremely low power draw per core (15W), quad 1066MHz FSBs, 9MB of L2 processor cache (3 x 3MB; 1.5MB per core), and 12MB of shared L3 cache
- 90W quad-core Xeon processor model E7420 at 2.13GHz, with 64-bit extensions, low power draw per core (22.5W), quad 1066MHz FSBs, 9MB of L2 processor cache (3 x 3MB; 1.5MB per core), and 8MB of shared L3 cache
- 80W quad-core Xeon processor model E7330 at 2.4GHz, with 64-bit extensions, low power draw per core (20W), quad 1066MHz FSBs, and 6MB of L2 cache (2 x 3MB; 1.5MB per core)
- 80W quad-core Xeon processor models E7320 at 2.13GHz, with 64-bit extensions, low power draw per core (20W), quad 1066MHz FSBs, and 4MB of L2 cache (2 x 2MB; 1MB per core)
- 80W dual-core Xeon processor model E7210 at 2.4GHz, with 64-bit extensions, 40W per core of power draw, quad 1066MHz FSBs, and 8MB of L2 cache (2 x 4MB; 4MB per core)
- 50W quad-core Xeon processor model L7445 at 2.13GHz, with 64-bit extensions, extremely low power draw per core (12.5W), quad 1066MHz FSBs, 9MB of L2 processor cache (3 x 3MB; 1.5MB per core), and 12MB of L3 cache

Also available via special bid/configure-to-order:

- 90W quad-core Xeon processor model E7440 at 2.4GHz, with 64-bit extensions, extremely low power draw per core (15W), quad 1066MHz FSBs, 9MB of L2 processor cache (3 x 3MB; 1.5MB per core), and 16MB of shared L3 cache
- 90W quad-core Xeon processor model E7430 at 2.13GHz, with 64-bit extensions, extremely low power draw per core (12.5W), quad 1066MHz FSBs, 9MB of L2 processor cache (3 x 3MB: 1.5MB per core), and 12MB of shared L3 cache
- 65W six-core Xeon processor model L7455 at 2.13GHz, with 64-bit extensions, extremely low power draw per core (10.83W), quad 1066MHz FSBs, 9MB of L2 processor cache (3 x 3MB; 1.5MB per core), and 12MB of shared L3 cache

The dual-core Xeon processors contain two complete processor cores. Each processor contains two 4MB L2 caches, 4MB per core (8MB total per processor). The two cores appear to software as separate physical processors. The dual-core processors can offer more than double the performance of a same-speed single-core Xeon processor (depending on workload). Similarly, quad-core Xeon processors contain four processor cores. The cores share dual 2MB, 3MB, or 4MB L2 caches (4MB, 6MB, or 8MB total per processor). That is, two cores per L2 cache. They can offer more than double the performance of dual-core Xeon processors (again, depending on workload). The six-core processors contain six processor cores. The cores share dual 4MB, 6MB, or 8MB L2 caches (8MB, 12MB, or 16MB total per processor).

The servers provide **four** separate **1066MHz FSBs** (front-side buses), *one per processor. Each* of the four FSBs (which connect memory and I/O to the processor) boasts a peak rate of **8.53GBps** (**34.1GBps** aggregate). This contrasts to the **two 667MHz FSBs** (with up to two processors per FSB) provided in the original x3850/x3950 models. In other words, you now have



2.5 GT/s IB: 2 x12 eX4 chipset ES LP

Scalable Virtual L4

twice as many FSBs as before and each is 60% faster than before.

Intel Extended Memory 64 Technology (EM64T) 64-bit extensions allow the Xeon processor to use large memory addressing when running with a 64-bit operating system. This in turn lets individual software processes directly access more than 4GB of RAM, which was the limit of 32bit addressing. This can result in much higher performance for certain kinds of programs, such as database management and CAD. Additional registers and instructions (SSE3) can further boost performance for applications written to use them. Customers should contact their software provider to determine their software support for EM64T.

Intel's Virtualization Technology (VT) integrates hardware-level virtualization hooks that allow operating system vendors to better utilize the hardware for virtualization workloads, a key workload for the eX4 platform.

## eX4 Chipset 'Snoop' Filtering

One of the core features of the eX4 chipset that gives the platform a performance advantage is the snoop filter. The Xeon Coherency Protocol or "snoop" is an operation that occurs whenever a processor in an SMP system needs to update a memory address during normal operation. The snoop occurs when the processor getting ready to operate on a piece of data asks the other processors in the SMP complex to verify they have not modified the same piece of data without writing back from their cache. This operation increases traffic on the front side bus.

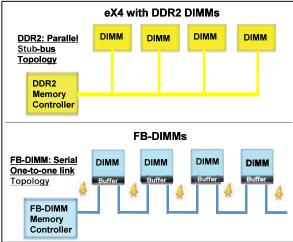
The eX4 chipset contains 324MB of EDRAM within the Northbridge chip. This copies all data as it is written to the processor cache, allowing the chipset to respond directly to the snoop requests. This reduces the overall traffic across the FSB and helps to improve system performance over other architectures. (Intel now offers a first-generation snoop filter in their 7300 chipset; however it contains only 64MB of RAM which is 80% smaller than the eX4 fourthgeneration solution.)

#### **Advanced Buffer eXecution**

The IBM Advanced Buffer eXecution (ABX) chips (2 per chassis) provide the x3850 M2 / 3950 M2's DDR2 memory with up to 60% more bandwidth than other vendors can manage using more expensive (and more energy-hungry) Fully Buffered DIMMs (FB-DIMMs). The ABX chip uses two buffers per memory card to re-drive the signals from the eX4 memory controller to the DIMMs, bypassing the latency-adding buffers used on each FB-DIMM. The use of ABX reduces latency by 20% vs. FB-DIMMs.

This feature is a unique IBM enhancement, not offered by other x86 server architectures

(using either Intel or AMD processors).



#### **XceL4v Dynamic Server Cache**

Another performance feature of the eX4 chipset is the XceL4v L4 cache. When using a single node (chassis), the cache works with the snoop filter to help reduce FSB traffic. When more than one node is used, 256MB of virtual cache per node (taken from main memory) is used for interprocessor communications between chassis, to keep data in synch. In a 4chassis configuration, this amounts to as much as 1GB of L4 cache. This not only compensates for any performance hit that might otherwise result from sending data across the distances between processors in multiple chassis, it actually results in a performance improvement versus a single chassis. (IBM X3 and eX4 servers have achieved well over 100 #1 results on industry-standard benchmarks, such as TPC-C, TPC-E, TPC-H, SAP SD, vConsolidate, Vmark, and more.)

This feature is a unique IBM enhancement, not offered by other x86 server architectures (using either Intel or AMD processors).

## **High-Speed Scalability Ports**

When more than one chassis is used, they are simply cabled together via one or more scalability cables. Up to three cables connected to low-latency, **10.24Gbps** full-duplex ports (5.12Gbps in each direction), supported by up to **1GB** of **L4** cache, provide exceptional interchassis throughput (**30.72Gbps** aggregate). Because of this design, an x3950 M2 server has the incredible flexibility of starting out as a 4-socket server with up to 256GB of memory, 256MB of L4 cache, seven PCle adapter slots, and four HDD bays, and then doubling, tripling, or even quadrupling those numbers while maintaining first-in-class performance.

This feature is another unique IBM enhancement, not offered by other x86 server architectures.

### **DDR II ECC Memory with Active Memory Protection**

The eX4 servers support up to **256GB** of memory per node (chassis) in **32** DIMM sockets (up to **1TB** for a **4-node/16-processor** configuration). It uses **PC5300** double data rate II (DDR II) memory (operating at **533MHz**) for faster access, and provides IBM Active Memory features, including advanced IBM **Chipkill** memory protection, for **up to 16X** better error correction than standard ECC memory, IBM **Memory ProteXion**, hot-add/hot-swap memory support, and optional **memory mirroring**. (*Notes:* Hot-add capability requires operating system support. Hot-add memory and mirroring are mutually exclusive. Conversely, hot-swap requires mirroring.)

The standard configuration includes **two** memory cards, which support up to **eight** DIMMs apiece. The system is upgradeable to **four** memory cards with **eight** DIMMs each. With configurations of 8-to-16 DIMMs, using two memory cards saves cost, but using four cards increases performance. (With more than 16 DIMMs, four memory cards are required.)

The memory architecture of the eX4 chipset provides up to **60%** more aggregate memory bandwidth (up to **34.1GBps** when using four memory cards vs. a maximum of 21.3GBps bandwidth in the previous generation), for exceptional memory performance, and **quadruple** the system memory capacity of the predecessor x3850 server. By performing reads and writes simultaneously, it eliminates the previous memory read-to-write blocking latency. In addition, it also offers innovative data reliability and security features to help improve data integrity, including enhanced CRC protection, data retry on error detect and buffer registers for improved fault isolation. Even running at 533Mhz, with twice the number of channels and twice the DIMM capacity supported, the x3850 M2 and x3950 M2 deliver a memory subsystem with greater throughput than the competition. In addition, the DDR2 DIMMs use up to **37% less energy** than the competition's FB-DIMMs.

**Memory scrubbing** is an automatic daily test of all system memory. It detects and reports memory errors that might be developing before they cause a server outage. Memory scrubbing and Memory ProteXion work together. When a bit error is detected, memory scrubbing determines whether the error is recoverable. If the error is recoverable Memory ProteXion technology will write the data to new location; if it is not recoverable, scrubbing sends an alert to light path diagnostics, which then notifies IBM Systems Director.

**Memory ProteXion** technology (also called redundant bit steering) provides multi*chip* error protection and works in conjunction with **Chipkill** technology—which provides multi*bit* protection per chip—and standard ECC protection, to provide *three-level* memory correction. For increased availability, the eX4 design offers an additional level of Active Memory protection: *memory mirroring*.

**Memory mirroring** works much like disk mirroring. The total memory is divided into two channels. Data is written concurrently to both channels. If a DIMM fails in one of the DIMMs in the primary channel, it is instantly disabled and the mirrored (backup) memory in the other channel becomes active (primary) until the failing DIMM is replaced. **Note:** Mirroring requires DIMMs to be installed in multiples of *four* (one pair per memory channel).

A secondary benefit of memory mirroring is that the failed DIMM and its memory card can be hot-swapped out to replace the failed DIMM. This is a hardware feature that is operating system independent.

DIMMs must be installed in matching pairs. Memory is available in kits consisting of *two* **1GB**, **2GB**. **4GB** or **8GB** DIMMs.

#### Flexible Internal Storage Capacity

The eX4 servers offer a choice of internal storage, supporting up to **four** (**2.5**-inch) **hot-swap** high-performance Serial-Attach SCSI (**SAS**) drives per chassis. In addition, selected models of the x3850 M2 include an integrated **4GB USB 2.0 Flash Key** with VMware preloaded as an embedded **virtualization hypervisor**.



#### 2.5-inch SAS

- 10,000 RPMs 73.4 or 146.8GB (587.2GB maximum per chassis; 2.349TB in a 4-chassis configuration)
- 15,000 RPMs 73.4GB (293.6GB per chassis; 1.174TB per 4 chassis)

2-5-inch drives not only require less space than 3.5-inch drives, they weigh less, consume half the power, produce less noise, seek faster, and offer increased reliability.

The hot-swap SAS drives use the Converged Tray for interchangeability with other IBM System  $x^{\text{T}}$  systems. If you need more storage space, terabyte capacities are possible with external direct-attach NAS and SAN solutions.

## **Integrated Virtualization**

Selected models of the x3850 M2 ship with an **IBM 4GB USB 2.0 Flash Key** installed preloaded with **VMware ESXi 3.5**. This is an embedded version of VMware ESX 3.5, fully contained on the flash drive and requiring no disk space—not an "ESX Lite." Rather than management through a Service Console based on a Linux operating system, ESXi 3.5 relies on aggregate management tools, including VirtualCenter, the Remote Command Line interface and the introduction of CIM for standards-based and agentless hardware monitoring.

VMware ESXi 3.5 includes all the performance, scalability and compatibility features of ESX 3.5, including full **VMFS** support across FC SAN, iSCSI SAN, and NAS, and **4-way VSMP**. Because it runs from flash memory, it's extremely fast and ideal for diskless configurations. It also offers enhanced security, because it runs without an operating system-based console and is updated/patched much like firmware. Licensing works the same as for "standard" ESX 3.5.

If you prefer **Microsoft Hyper-V**<sup>™</sup> to VMware, the intent is for the x3850 M2 and x3950 M2 to fully support Microsoft's hypervisor software installed on the system HDD at a future date.



All models include an integrated eight-port **LSI 1078 Serial-Attach SCSI** (SAS) controller. This controller supports up to **four** *internal* SAS LVD (low-voltage differential) drives.

The integrated SAS controller offers hardware RAID-0/1 support for those SAS drives. The ServeRAID-MR10k option adds additional RAID levels, including RAID-10, 5, 50, 6 and 60, along with 256MB of battery-backed cache memory for higher performance and data integrity, without consuming a valuable PCIe adapter slot.

The **SAS** controller provides data transfer speeds of up to **300MB** per second<sup>1</sup> in *each* direction (**full-duplex**) across the SAS bus, for an aggregate speed of **600MBps**, nearly double that of Ultra320 SCSI's **320MBps** (half-duplex) bandwidth. The serial design of the SAS bus allows maximum performance to be maintained as additional drives are added.

Additional external SAS/SATA disk storage, as well as tape backup, is available using the **external SAS port** on the system unit, or via one of several supported iSCSI or FC SAN controllers.

#### **Drive Bays**

The eX4 servers contain **five** drive bays (per chassis) in all—including **four 2.5-inch** HDD bays that support **hot-swap SAS** drives totaling up to **587.6GB**.

A **24X/10X/24X/8X**<sup>2</sup> speed (ultraslim, 0.5") CD-RW/DVD-ROM combo drive with an IDE interface ships standard in all x3850 M2 and x3950 M2 servers. No floppy drive is supplied with any model; an external USB floppy drive may be used, if needed.

For still more storage, a direct-attach, iSCSI, or FC SAN external expansion option can be added, using an optional controller.

#### **High-Performance Adapter Slots**

There are **seven** *physical* **x8** ("by 8") **PCIe** (**PCI Express**) adapter slots standard (per chassis). Each is capable of supporting **x4** or **x8** adapters. All slots are **half-length/full-height**. *Electrically* they are **x8** slots as well (meaning that they operate at full **x8 4GBps** speeds). Slots **6** and **7** are **Active PCIe hot-add/hot-swap** slots, offering the capability to add or replace adapters without having to shut down the system.

**PCI Express** is a high-performance, low-latency, next-generation serial I/O bus that is rapidly replacing the older parallel PCI and PCI-X buses. A **x8** PCIe adapter offers approximately *four* 

FYPPECC

<sup>&</sup>lt;sup>1</sup> Data transfer rates depend on many factors and are often less than the maximum possible.

*times* the maximum throughput of a 133MHz PCI-X adapter<sup>3</sup>. (A **x1** adapter offers throughput similar to a **66MHz** PCI-X slot.)

Because the SAS, ServeRAID-MR10k, dual Gigabit Ethernet, and systems management controllers are integrated onto the system board, the seven adapter slots are all *available*, which offers you a wide degree of latitude in expansion options.

(Even though the HP DL580G5 has eleven total slots, they offer lower throughput, providing no more aggregate bandwidth than the seven slots of the eX4 servers.)

## **Dual Gigabit Ethernet Controller**

The eX4 systems include one integrated **dual-port Broadcom 5709C** Gigabit Ethernet controller, with **TOE** (TCP Offload Engine) acceleration support (available 1Q/08), as well as **load-balancing** and **failover** capabilities between the two ports.

**TOE** support helps improve overall system performance by offloading TCP/IP protocol processing from the system microprocessor to the onboard Ethernet TOE processor. **iSCSI** support works similarly for iSCSI workloads.

The controller also supports highly secure remote power management using **IPMI 2.0**, plus **Wake on LAN**® and **PXE** (Preboot Execution Environment) flash interface. Optional PCI adapters offering failover and load balancing between adapters are available for added throughput and increased system availability.

## **Ultra-Efficient Cooling**

**Six** strategically located **hot-swap/redundant** fans, combined with efficient airflow paths, provide highly effective system cooling for the eX4 systems, known as **Calibrated Vectored Cooling**. The fans are arranged to cool **three separate zones**, left, center, and right, with one pair of redundant fans per zone.

The fans automatically adjust speeds in response to changing thermal requirements, depending on the zone, redundancy, and internal temperatures. When the temperature inside the server increases, the fans speed up to maintain the proper ambient temperature. When the temperature returns to a normal operating level, the fans return to their default speed. Why not simply run the fans at 100% capacity all the time? For several good reasons: to reduce the ambient noise, reduce the wear-and-tear on the fans and reduce the server power draw. The reduction in ambient noise and power draw may be relatively minor for a single server, but if you have a larger number of systems the aggregate savings in power and noise pressure can be significant.

In addition, the server uses **hexagonal ventilation holes** in the chassis. Hexagonal holes can be grouped more densely than round holes, providing greater airflow through the system cover.

This cooling scheme is important because newer, more powerful processors generate a significant amount of heat, and heat must be controlled for the system to function properly.

### **Hot-Swap/Redundant Components**

System availability is maximized through the extensive use of hot-swap and redundant components, including:

- Hot-add/hot-swap redundant memory protection (with Chipkill, Memory ProteXion, and selectable memory mirroring capabilities)
- Hot-swap redundant hard disk drives (with standard LSI 1078 controller and optional ServeRAID-MR10k providing multiple levels of RAID support)
- Hot-swap PCle adapter slots (with optional failover support)
- Hot-swap redundant cooling fans (three redundant pairs)
- Hot-swap redundant power supplies<sup>4</sup>


#### **Light Path Diagnostics**

Light path diagnostics enables a technician to quickly identify and locate a failed or failing system component, such as a specific memory DIMM. (Monitored components include processors, memory, power supplies, fans, HDDs, adapters, and voltage regulator modules (VRMs), plus system temperature.) This enables quick replacement of the component, which helps increase server uptime and lower operating costs.

The front of the server has an LED indicator light to show possible component failures. If the



<sup>3</sup> Actual throughput will depend on the adapter vendor's implementation.





<sup>&</sup>lt;sup>4</sup> At 220V both power supplies are redundant, at 110V only the first power supply is redundant.

front LED indicates an error condition, by pressing a button on the front of the server an LED panel will pop out and drop down for easy viewing without the need to open the server cover or remove the server from the rack. The light path diagnostics panel tells the servicer which component requires attention. In addition, many components have their own identifying LEDs. For example, each of the memory modules has an LED next to the socket, as do all processors, all adapter slots, all fans, all power supplies, all voltage regulator modules and the service processor, allowing the servicer to easily identify exactly which component needs servicing. By following the "light path," the component can be replaced quickly, and without guesswork. (Note: In the event of a failed DIMM, the system will restart and mark the DIMM as bad while offline, thus allowing the system to continue running, with reduced memory capacity, until serviced.)

In addition to the outstanding diagnostic detection, there is a new feature with a digital readout that indicates at what stage of the boot process your system may have experienced trouble. This can reduce the troubleshooting time and help get your system up and running quickly and efficiently.

### **Other Features**

- Trusted Platform Module standard This module provides a highly secure start-up
  process from power-on through hand-off to the operating system boot loader. ACPI support is
  provided to allow ACPI-enabled operating systems to access the security features of this
  module. (TCG V1.2-compliant.)
- Six USB 2.0 ports Provides flexibility to add high-speed external devices. The USB 2.0 specification supports up to 480Mbps transfer rates. (Note: Not all USB 2.0 devices are capable of achieving this rate.) Two ports are provided on the front of the server, three are on the back, and one is internal to support the embedded 4GB USB 2.0 Flash Memory Key in selected models.
- Remote Supervisor Adapter II standard This full-function systems management adapter
  provides local and remote management functions in a dedicated PCI-X slot, without
  consuming one of the seven PCIe adapter slots.
- Video An ATI Radeon ES1000 SVGA video controller on the Remote Supervisor Adapter Il provides up to 1024x768 resolution, with a color depth of 32 bits at 85Hz refresh rate, with 16MB of video memory.
- Toolless slides Allows quick rack installation and quicker upgrade and servicing of the server.
- Toolless chassis The cover can be opened without tools, and many components can be removed and replaced without tools, including the CD-RW/DVD combo drive, hot-add/hotswap memory, hot-swap HDDs, adapters, and the integrated optional ServeRAID-MR10k and Remote Supervisor Adapter II. This can save a servicer significant time.

#### Rack Cable Management and KVM Console Switching

IBM Advanced Cabling Technology (**ACT**) is an optional feature that offers many advantages over standard KVM cabling across the entire System x and xSeries product line. So now you can interconnect all of your servers with one smart cabling architecture. ACT cabling eliminates the need for one-to-one direct connections between each server and a KVM switch by using a daisy-chain approach.

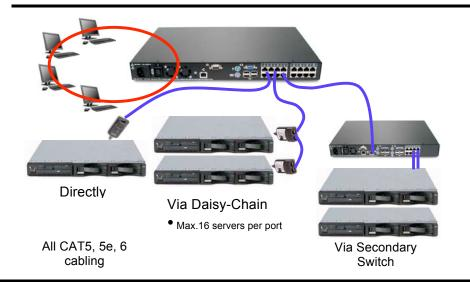
The snarl of cabling behind most racks is at best inconvenient to work around and at worst an expensive logistical nightmare, requiring the rewiring of servers, PDUs, KVM switches, and other equipment whenever a rack server is added or removed. Even worse, the veil of cables blocks rack airflow and can actually contribute to equipment failure due to overheating. ACT cabling is the solution for reducing behind-the-rack cabling by as much as **87%**.

Conventional cabling has bulky KVM cables exiting each server, which then connect to a KVM switch. The cables exiting a series of KVM switches must then be aggregated via additional KVM switches and PDUs, which only increases the number—and cost—of cables, KVM switches and PDUs. Instead, the daisy-chain approach of ACT cabling uses readily available, inexpensive CAT5 and 6 cabling to considerably *reduce* the number of cables, KVM switches, and PDUs needed, rather than increasing them. If a server is removed or added, no complicated rewiring is needed. One cable connects the first server in the rack to the next, and so on. Up to 16 servers form a chain; up to 8 chains can connect to one Local Console Manager (LCM); 16 LCMs can connect to one Global Console Manager (GCM). In this manner, up to 2,048 servers can be centrally managed. Equally importantly, with ACT—unlike some other offerings—everything is done externally via cabling; *no* special adapters are required.

The illustration below shows a sample ACT configuration:







## **Advanced Systems Management Capabilities**

The x3850 M2 and x3950 M2 have a high level of systems management capabilities that are well-suited to remote locations as well as to stand-alone environments. Features include the Baseboard Management Controller (BMC), IBM Systems Director Active Energy Manager for x86 (formerly known as PowerExecutive), Automatic Server Restart, Wake on LAN® support, PXE support, text console redirect, Predictive Failure Analysis, IBM Systems Director, IBM Systems Director Active Energy Manager for x86, and the Remote Supervisor Adapter II.

The BMC provides industry-standard Intelligent Platform Management Interface (IPMI) 2.0-compliant systems management. It provides a number of important system functions, including:

- Monitoring of system and battery voltage, system temperature, fans, power supplies, processor and DIMM status
- Fan speed control
- Product ID and Family ID detection
- Highly secure remote power on/off
- · System reset control
- NMI/SMI detection and generation
- · System diagnostic LED control (power, HDD, activity, alerts, heartbeat)
- · IPMI over LAN
- Serial Over LAN
- · Proxy server support
- · LAN messaging and alerting
- · Text console redirection over LAN
- VLAN support
- Enhanced authentication and encryption algorithms (RMCP+, SHA-1, AES)
- Local update of BMC firmware
- Firmware firewall
- Support for IPMI v2.0 compliant management software (e.g., xCAT)
- Other mandatory and optional IPMI BMC functions

The BMC alerts IBM Systems Director to anomalous environmental factors, such as voltage and thermal conditions—even if the server has failed.

The IBM Remote Supervisor Adapter II provides additional systems management capabilities, including:

- · Graphical console redirection over LAN
- · Web-based out-of-band control
- Windows "blue screen" capture
- · Remote virtual floppy and CD-ROM
- · High-speed remote redirection of PCI video, keyboard and mouse

SSL (Secure Socket Layer) and LDAP (Lightweight Directory Access Protocol) support

**Automatic Server Restart** (ASR) helps reduce downtime by restarting the server automatically in the event of a system lockup. ASR technology is a combination of hardware circuitry tied into the server's system reset function and a device driver. As long as the server continues running, the ASR watchdog timer will keep being reset, but if the operating system crashes or the hardware freezes somehow the ASR software will be unable to reset the hardware timer. If the timer is not reset within five minutes, it automatically triggers the ASR hardware, which immediately restarts the server (and logs an ASR event with IBM Systems Director). These features are designed so that *no more than five minutes can pass before the server is restarted*.

**Wake on LAN** permits the server to be remotely powered on if it has been shut off. Once powered up, the server can be controlled across the network, using the **Preboot Execution Environment** (PXE).

Like Wake on LAN, PXE is system firmware. It enables software such as the optional **IBM Remote Deployment Manager** to take control of a system before the BIOS, operating system or applications are loaded (using Wake on LAN/PXE) and lets an administrator perform many low-level tasks remotely that would otherwise require a visit to each system. These tasks may include such things as formatting a hard disk drive, updating system firmware, or deploying a Windows or Linux operating system.

**Text and Graphical Console Redirection** support allows the administrator to remotely view system text messages and graphics over serial or LAN.

**Predictive Failure Analysis (PFA)** is designed to allow the x3850 M2/x3950 M2 to detect impending failure of supported components (processors, memory, PCle slots, VRMs, power supplies, fans, and hard disk drives) *before* actual failure, and alert the administrator through IBM Systems Director. This gives you the ability to replace the failing component *before* it fails, resulting in increased uptime.

IBM Systems Director software for advanced workgroup management is included with the eX4 servers. IBM Systems Director comes with a portfolio of tools, including Management Processor Assistant, Rack Manager, RAID Manager, Update Assistant and Software Distribution. IBM Systems Director Active Energy Manager for x86, System Availability (a no-charge download) and Capacity Manager (sold separately) are available as add-ons for additional server management and increased availability. IBM Systems Director provides a single uniform graphical interface for all of these systems management functions.

IBM Systems Director enables you to customize thresholds and monitor system components (for things like temperature, voltage regulation, etc.) to help maximize uptime.

IBM developed IBM **Systems Director Active Energy Manager for x86** to put control of system power-saving features at the fingertips of administrators. Active Energy Manager is a combination of hardware and software designed to take advantage of new features, such as monitoring power usage and balancing the performance of the system according to available power input. It provides the ability to plan and predict power consumption based on your hardware configuration. It also helps enable you to reduce the infrastructure required for redundancy, by using fewer servers on smaller power feeds and potentially lowering your overall data center support costs. It does this by inventorying all components, then adding up the total power draw and tracking the usage.

#### **Extensive System Support Features**

The IBM services and technical support portfolio provides world-class, consistent, high-quality service and support. The eX4 servers offers a number of tools and services designed to make ownership a positive experience. From the start, IBM programs make it easier for you to plan for, configure and purchase System x or xSeries servers, get them running and keep them running long-term. These features include IBM Express Portfolio, IBM ServerProven®, the IBM Standalone Solutions Configuration Tool, IBM System x and BladeCenter Power Configurator, IBM ServerGuide, IBM Electronic Service Agent™, Product Customization Services and extensive technical support offerings.

The IBM **ServerProven** program provides the confidence that specific options and operating systems have been tested on the server and are officially supported to work together. It is updated frequently to ensure that the latest compatibility information is always at your fingertips.

The IBM **Standalone Solutions Configuration Tool** (SSCT) is a downloadable tool that simplifies the often complex chore of configuring a full rack of servers (including blade servers) and confirming that you have all the cables, power distribution units, KVM (keyboard, video and mouse) switch boxes and other components you need, as well as the proper airflow clearances, electrical circuits and other environmental conditions.

IBM **System x and BladeCenter Power Configurator** helps IT managers plan for data center power needs, by providing the following information for specific configurations of System x and



BladeCenter systems: power input (watts), PDU sizing (amps), heat output (BTUs), airflow requirements through chassis (CFM), VA rating, leakage current (mA), and peak inrush current (amps).

IBM **ServerGuide** (installed from CD) simplifies the process of installing and configuring System x and xSeries servers. ServerGuide goes beyond mere hardware configuration by assisting with the automated installation of the Microsoft® Windows® Server 2000 and 2003 operating systems, device drivers and other system components, with minimal user intervention. (Drivers are also included for support of Novell NetWare, Red Hat Linux and SUSE LINUX.) This focus on deployment helps you reduce both your total cost of ownership and the complexity that administrators and technical personnel face.

IBM **Electronic Service Agent**<sup>™</sup> is an innovative "call home" feature that allows System x and BladeCenter servers to automatically report hardware problems to IBM support, which can even dispatch onsite service<sup>5</sup> if necessary to those customers entitled to onsite support under the terms of their warranty or an IBM Maintenance Agreement. Electronic Service Agent resides on a server and provides electronic support and problem management capabilities through a highly secure electronic dialogue between your systems and IBM. It monitors networked servers for hardware errors and it can perform hardware and software inventories and report inventory changes to IBM. All information sent to IBM is stored in a highly secure database and used for improved problem determination.

Additional services include hardware warranty upgrades and factory-installed **Product Customization Services** (PCS), such as asset tagging, hardware integration, software imaging and operating systems personalization.

IBM offers extensive **technical support** by phone and via the Web. Support options include links to forums/newsgroups, problem submission, online shopping support, service offerings, device drivers for all IBM product lines, software downloads and even upcoming technical seminar worldwide schedules and registration. Also available are remote installation, configuration and usage support for System x and xSeries hardware and software, as well as onsite custom services to provide the level of expertise you require.

## **Key Options**

## IBM options for System x servers help you take your servers to a higher level

You can rely on System x options to supply a complete solution for your business needs. Options help you create an optimized server system to meet your data protection, storage and availability needs. Every IBM option is designed and tested for peak performance and flexibility, helping to maximize your return on investment. The combination of System x servers and options lets you keep your fingers on the pulse of your e-business.

**Processors** — The Intel Xeon processor provides high clock rates, a choice of dual-, quad-, or six cores, 64-bit extensions, a large cache and advanced features for availability and manageability. Large cache size, combined with a fast **1066MHz** front-side bus, reduces memory latency and facilitates the movement of data through the processor and I/O devices. (**Note:** System performance depends not only on the number of processors in the server but also on the power and functionality of each processor.) Adding a second, third, or fourth processor may be a cost-effective way to achieve significant performance improvements.

**Memory** — Memory is a significant factor in systems application performance. Adding more memory to a System x server is one of the most effective ways to increase application performance. For best performance in a server with dual-core processors, there should be twice as much memory available as for a server using single-core processors. A server with six-core processors should have three times as much memory as a server using dual-core processors. The eX4 servers take memory upgrades in pairs and provide two-way interleaving.

**Hard Disk Drives** — IBM hard disk drives help you improve the transaction and cost performance of your System x servers. The choice of hard disk drives can be a critical aspect of maximizing the I/O throughput of the system. 2.5-inch **SAS** hard disk drives are available for the eX4 servers with capacities up to **146.8GB** apiece at **10,000** RPMs, or up to **73.4GB** apiece at **15,000** RPM.

**Remote Supervisor Adapter II** — The x3850 M2 and x3950 M2 include a plethora of systems management features built-in. The Remote Supervisor Adapter II not only offers powerful new features, it does so without taking up a valuable PCIe adapter slot, instead using a dedicated PCI-X slot on the motherboard.

**ServeRAID Controllers** — System x servers using ServeRAID technology allow companies to build a reliable foundation for business-critical computing. IBM ServeRAID technology allows an array consisting of multiple physical hard disk drives to be treated as one logical drive.

-

<sup>&</sup>lt;sup>5</sup> For onsite labor, IBM will attempt to diagnose and resolve the problem remotely before sending a technician.

ServeRAID technology also allows data to be stored redundantly, across multiple hard disk drives— enhancing both the integrity and the availability of the data. SAS and SATA ServeRAID controllers offer enhanced performance due to onboard processors and cache. Because IBM ServeRAID controllers can help significantly improve data transfer rates, this technology is extremely effective when implementing demanding, transaction-oriented applications. By employing the advanced fault tolerance of IBM ServeRAID technology, companies can effectively implement networked business systems that require large amounts of storage space for data and applications that must be available for their businesses to continue operating.


The optional integrated **ServeRAID-MR10k SAS/SATA** controller offers enhanced performance over the integrated LSI 1078 SAS controller, **256MB** of battery-backed cache memory, and supports **seven** RAID levels: **0** (striping), **1** (mirroring), **10** (mirroring and striping), **5** (striping with parity), and **6** (striping with double parity), **50** (striping with parity across multiple arrays) and **60** (striping with double parity across multiple arrays). **Note:** RAID-50 and -60 require external storage, due to the minimum requirement of six or eight drives, respectively.

External SAN, NAS and direct-attach storage is available using one of several IBM System Storage  $^{^{\infty}}$  and TotalStorage  $^{^{\infty}}$  host bus adapters.

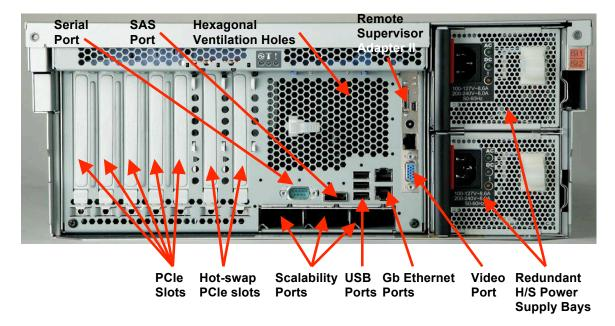
The IBM TotalStorage DS4000, DS6000, and DS8000 series, as well as the System Storage DS4000, N3000, N5000, and N7000 series, comprise a powerful and broad shared storage family with integrated management software designed to meet midrange and enterprise needs.

## x3850 M2 / x3950 M2 Images


## **Front View**



## **Rear View**



## **Interior View**



x	3850 M2 / x3950	M2 S	pecificatio	ns		
Machine type	x3850 M2 7141-1RX/1RY, 2RX/2RY, 3HX/3HY, 3RX/3RY, 4RX/4RY—3 yr. warranty; 7233-2RX/2RY, 5RX/5RY, 6RX/6RY, 7RX/7RY—3 yr. warranty; 7234-6RX/6RY—4 yr. warranty		x3950 M2 7144-1SX/1SY, 3SX/3SY, 4SX/4SY—3 yr. warranty; 7233-2SX/2SY, 5SX/5xSY, 6SX/6SY, 7SX/7SY—3 yr. warranty; 7234-6SX/6SY—4 yr. warranty			
Form factor (standard/maximum)	4U / 16U					
Processor type	(2xX/2xY), <b>2.13GHz 2.13GHz</b> E7320		Dual-core Xeon (72xx) Hz E7210 (1RX/1RY)			
Maximum processor power draw	130W (7141/7144- 4xX/4xY; 7233- 6xX/6xY)		<b>DW</b> ( <b>7233</b> - 2xY, 5xX/5xY)	80W (7141/7 1xX/1xY, 2xX 3xX/3xY	2xY,</th <th><b>50W</b> (7xX/7xY)</th>	<b>50W</b> (7xX/7xY)
Front-side bus (FSB) speed		ı	1066MHz	x 4 FSBs		
# of independent front-side buses			4	4		
# of processors standard / maximum	2 / 4 (per chassis)					
Internal L2 cache	<b>9MB</b> (3 x 3MB)— <b>7233/7234</b> (all)	7	(2 x 4MB)— <b>141/7144-</b> 1xY, 4xX/4xY	7141/7144-´ 7141/7144-´		
External L3 cache	16MB shared cache—		ed cache— xY, 7xX/7xY	8N	IB shared cache— 7233-2xX/2xY	
XceL4v Dynamic Server (L4) cache	Up to 256MB per chassis (1TB max.)					
Chipset	IBM eX4					
ScaleXpander Option Kit	Standard (7144-1SX/1SY, 3SX/3SY, 4SX/4SY)  Optional (7141-1RX/1RY, 2RX/2RY, 3HX/3HY, 3RX/3RY, 4RX/4RY; 7233-2RX/2RY, 5RX/5RY, 6RX/6RY, 7RX/7RY)			Y, 4RX/4RY; <b>7233</b> - /5RY, 6RX/6RY,		
Scalability ports	3 (per chassis)					
# of interconnected nodes (chassis) maximum	4					
Standard / maximum memory <sup>6</sup> (per chassis)	memory cards) / 256GB (3RX/3RY 3SX/3SY mel		men	<b>GB</b> (4 x 1GB on 2 nory cards) / <b>256GB</b> xX/1xY, 2xX/2xY, 7xX/7xY)		
Standard memory type	Registered PC2-5300 (533MHz) DDR II ECC with Chipkill protection					
Memory interleaving	Yes (two-way using pairs of DIMMs)					
DIMM capacities supported	1GB, 2GB, 4GB, 8GB					
# of DIMM sockets total / available	<b>32 / 24</b> (3RX/3RY, 3SX/3SY, 4xX/4xY, 5RX/5RY, 5SX/5SY, 6xX/6xY) <b>32 / 28</b> (3HX/3HY, 4xX/4xY, 7xX/7xY)					
Memory mirroring supported			Y	es		

<sup>&</sup>lt;sup>6</sup> Maximum memory and disk capacity may require the replacement of standard components with the largest supported component available.

x3	8850 M2 / x3950 M2 Specifications	
# of drive bays total / available	5 / 4	
# of HDD drive bays total / available	4 / 4 2.5-inch	
# of 5.25" bays total / available	1 / 0 (CD-RW/DVD installed)	
Maximum HDD capacity	<u>2.5-inch SAS</u> 587.2B (4 x 146.8GB) hot-swap SAS	
Internal HDD capacities supported	2.5-inch SAS 73.4, 146.8GB — 10K RPMs; 73.4GB — 15K RPMs	
# of HDDs standard	None	
# of optical drives standard	1 CD-RW/DVD Combo (24X/10X/24X/8X, in dedicated 5.25" UltraBay)	
# of diskette drives standard	None (USB-attached)	
Embedded USB Flash Key standard	4GB (preloaded with VMware ESXi 3.5 (3HX/3HY)	
Disk drive technology	Hot-swap SAS	
Integrated disk controller	Eight-port LSI 1078 SAS	
# of disk drives supported per port	1	
External disk drives supported standard	Yes, via external 4-port SAS connector	
External disk storage devices supported	System Storage DS4100, DS4200, DS4300, DS4400, DS4500, DS4700, DS4800, DS6800, DS8100, DS8300, N3700, N5200, N5300, N5500, N5600, N7600, and N7800 storage subsystems	
Integrated RAID controller / cache	LSI 1078 (no cache) standard—internal SAS	
Optional RAID controllers supported	ServeRAID-MR10k (256MB)—internal/external SAS	
# of adapter slots total / available	7/7	
# of PCIe physical x8/electrical x8 slots (4GBps)	7 full-height/half-length (including 2 Active PCle hot-plug slots)	
# of PCI-X slots	None	
# of legacy PCI slots	None	
# of video ports	1	
Video controller	ATI Radeon ES1000	
Video memory	16MB SDRAM	
Maximum video resolution at 32-bit color	1024 x 758 x 32-bit color at 85Hz	
Gigabit Ethernet controller	Dual-port Broadcom BCM5709C	
TOE acceleration	Yes	
Failover / load-balancing-capable	Yes / Yes	
# of Gigabit Ethernet ports	2 (rear)	
# of RS485 ports	None	
# of serial ports	1 (rear)	
# of parallel ports	None (USB-attached)	
# of paramer ports	· · · · · · · · · · · · · · · · · · ·	

x3850 M2 / x3950 M2 Specifications				
# of keyboard ports	None (USB-attached)			
# of SAS ports	1 (rear)			
# of USB 2.0 ports	5 external (2 front, 2 rear) ports, plus 1 internal USB connector for flash drive			
Integrated systems management controller	Remote Supervisor Adapter II			
Light path diagnostics support	Processors, memory, power supplies, fans, HDDs, adapters, voltage regulator modules (VRMs), and system temperature, with external pop-out/drop-down panel			
Predictive Failure Analysis support	Processors, memory, PCIe slots, VRMs, power supplies, fans, and hard disk drives			
Power supply size	1440W universal, autoswitc	hing, hot-swap (rear access)		
# of power supplies standard / maximum	2/2			
Hot-swap/redundant power supported	Yes			
# of fans/blowers standard / maximum	6 / 6			
Hot-swap/redundant fans supported	Yes			
Heat emitted: typical / maximum	2,730 / 5,527 BTUs; 800 / 1,620 Watts			
Rack mount method	Slides and Cable Management Arm (provided standard)			
Maximum altitude	7,000 ft; 2,133 m			
Operating temperature range	50–95° F; 10–35° C (up to 3,000 ft / 914.4 m)	50–90° F; 10–32° C (3,000 ft to 7,000 ft / 914.4m to 2,133m)		
Dimensions (HWD) / weight	6.8" (172.8mm) <b>H</b> 17.5" (444mm) <b>W</b> 28.35" (720.2mm) <b>D</b>	70-95 <b>lb</b> (maximum) 31.75-43.2 <b>kg</b>		
Operating systems supported	7141/7144  Microsoft Windows Server 2003 R2 (Standard/Web/Enterprise Editions) 32/64-bit, RHEL 4 AS/ES 32/64-bit, RHEL 5 Server 32/64-bit, SLES 9/10 32/64-bit, VMware ESX Server 3.0.2+	723/7244  Microsoft Windows Server 2008 (Standard/Web/Enterprise/Datacenter Editions) 64-bit, Microsoft Windows Server 2003 R2 (Standard/Web/ Enterprise/Datacenter Editions) 32/64-bit, RHEL 4 AS/ES 64-bit, RHEL 5 Server 32/64-bit (with and without Xen), SLES 9 64-bit, SLES 10 32/64-bit (with and without Xen), VMware ESX 3.5/ESXi 3.5		
Length of limited warranty	<b>3</b> years (parts and labor) <sup>7</sup> ( <b>7141/7144/7233</b> )	4 years (parts and labor) (7234)		

## The Bottom Line

The eX4 servers are extremely powerful systems, incorporating leading-edge industry-standard features and adding IBM-unique innovations:

#### Price/Performance

High-throughput processors — 2.13 to 2.66GHz six-core, 2.13 to 2.93GHz quad-core or 2.4GHz dual-core Xeon processors; up to 24 (six-core), 16 (quad-core) or 8 (dual-core) processor cores per chassis

<sup>&</sup>lt;sup>7</sup> For terms and conditions or copies of the IBM Statement of Limited Warranty, call 800-772-2227 in the U.S. In Canada call 800-426-2255. IBM makes no representation or warranty regarding third-party products or services including those designated as ServerProven or ClusterProven. Telephone support may be subject to additional charges. For warranties including onsite labor, a technician is sent after IBM attempts to resolve the problem remotely. International warranty service is available in any country in which this product is sold.

- Large L2 cache 9MB, 8MB, 6MB or 4MB of internal processor cache (model-specific)
- Large L3 cache 16MB, 12MB, or 8MB of external processor cache (model-specific)
- Huge L4 cache 256GB per chassis (up to 1GB in a 4-chassis configuration) of IBM-unique XceL4v Dynamic Server cache
- 64-bit extensions (EM64T)
- Fast front-side buses 4 x 1066MHz (one per processor)
- Fast memory PC2-5300 DDR II ECC memory standard with two-way interleaving and a low-latency memory controller
- · Embedded virtualization (in selected models)
- Fast disk technology Integrated Serial-Attach SCSI (SAS) controller and slotless hardware-based RAID-0 data striping
- Fast communications Integrated dual-port Gigabit Ethernet controller, supporting load-balancing and failover, as well as TOE, RDMA, and iSCSI
- Fast I/O PCIe x8 (4Gbps) adapter slots

#### **Flexibility**

- Scale up or scale out 1 to 4 chassis, with 2 to 16 processors and 4 to 96 processor cores, scalable on demand (using the ScaleXpander Option Kit and four chassis)
- Large memory capacity 256GB of DDR2 memory, with 32 DIMM slots per chassis (expandable to 1TB of RAM, using the ScaleXpander Option Kit and four chassis)
- Integrated 4GB flash drive, preloaded with VMware ESXi 3.5 (selected models) for "instant" virtualization
- A choice of four 2.5-inch hot-swap SAS drives internally and one external SAS port for optional external storage (per chassis); up to 16 drives in a 4-chassis configuration)
- High-performance external I/O expansion Six 480Mbps USB 2.0 ports (two front, three rear, one internal); one external SAS port
- Hardware-based RAID-0/1 support standard; optional slotless RAID support for RAID-10/5/50/6/60 (up to two ServeRAID-MR10k controllers in a multi-chassis configuration)
- Seven available x8 PCIe slots (4Gbps) per chassis, including 2 Active PCI (hot-plug) slots per chassis (28 total slots, including 8 Active PCIe slots, in a 4-chassis configuration)
- Integrated DVD/CD-RW combo drive

#### Manageability, Serviceability and Availability

•	IBM \$	Systems Director systems management software, including:			
		IBM Systems Director Active Energy Manager for x86			
		IBM Management Processor Assistant			
		IBM Rack Manager			
		IBM RAID Manager			
		IBM Update Assistant			
		IBM Software Distribution			
		IBM System Availability			
•	Integrated Baseboard Management Controller (BMC):				
		IPMI 2.0 compliance, including highly secure remote power control			
		Text console redirection systems management standard			
•	Rem	ote Supervisor Adapter II daughter card standard (uses dedicated slot)			
		Supports LDAP and SSL industry standards			
•	Activ	e Memory protection:			
		Advanced Chipkill ECC memory correction			
		Memory ProteXion			
		Memory mirroring			
		Memory scrubbing			
•		ess hardware-based <b>RAID-1</b> disk mirroring standard; optional slotless <b>RAID-10/5/50/6/60</b> v available arrays			
•	Ultra-efficient cooling incorporating Calibrated Vectored Cooling features				

Hot-swap/redundant power supplies and cooling

Hot-swap hard disk drives Hot-add/hot-swap memory

- · Hot-swap/redundant cooling
- Light path diagnostics (front LED panel, drop-down light path panel)
- Toolless chassis and toolless slide design; integrated Cable Management Arm simplify installation and removal of the server from the rack



### For More Information

IBM System x Servers
Electronic Service Agent
IBM System x and BladeCenter Power Configurator
Standalone Solutions Configuration Tool
Configuration and Options Guide
ServerProven Program
Technical Support
Other Technical Support Resources

http://www.ibm.com/systems/x
http://www.ibm.com/support/electronic
http://www.ibm.com/systems/bladecenter/powerconfig
http://www.ibm.com/servers/eserver/xseries/library/configtools.html
http://www.ibm.com/servers/eserver/xseries/cog
http://www.ibm.com/servers/eserver/serverproven/compat/us
http://www.ibm.com/server/support
http://www.ibm.com/servers/eserver/techsupport.html

## Legal Information

© IBM Corporation 2008

IBM Systems and Technology Group Dept. U2SA 3039 Cornwallis Road Research Triangle Park, NC 27709

Produced in the USA September 2008 All rights reserved

Visit <a href="http://ibm.com/pc/safecomputing">http://ibm.com/pc/safecomputing</a> periodically for the latest information on safe and effective computing. Warranty Information: For a copy of applicable product warranties, write to: Warranty Information, P.O. Box 12195, RTP, NC 27709, Attn: Dept. JDJA/B203. IBM makes no representation or warranty regarding third-party products or services including those designated as ServerProven or ClusterProven. Telephone support may be subject to additional charges. For onsite labor, IBM will attempt to diagnose and resolve the problem remotely before sending a technician.

IBM, the IBM logo, the e-business logo, Active Memory, Chipkill, DB2, Memory ProteXion, Predictive Failure Analysis, ServeRAID, System Storage, Systems Director Active Energy Manager, System x, TotalStorage, xSeries, and XpandOnDemand are trademarks of IBM Corporation in the United States, other countries, or both. If these and other IBM trademarked terms are marked on their first occurrence in this information with a trademark symbol (® or ™), these symbols indicate U.S. registered or common law trademarks owned by IBM at the time this information was published. Such trademarks may also be registered or common law trademarks in other countries. A current list of IBM trademarks is available on the Web at http://ibm.com/legal/copytrade.shtml.

Intel and Intel Xeon are trademarks or registered trademarks of Intel Corporation or its subsidiaries in the United States and other countries.

Linux is a registered trademark of Linus Torvalds.

Microsoft, Hyper-V, SQL Server, Windows and the Windows logo are trademarks or registered trademarks of Microsoft Corporation.

Other company, product and service names may be trademarks or service marks of others.

WITHOUT WARRANTY OF ANY KIND, EITHER EXPRESS OR IMPLIED, INCLUDING THE IMPLIED WARRANTIES OF

IBM reserves the right to change specifications or other product information without notice. References in this publication to IBM products or services do not imply that IBM intends to make them available in all countries in which IBM operates. IBM PROVIDES THIS PUBLICATION "AS IS" MERCHANTABILITY AND FITNESS FOR A PARTICULAR PURPOSE. Some jurisdictions do not allow disclaimer of express or implied warranties in certain transactions; therefore, this statement may not apply to you.

This publication may contain links to third party sites that are not under the control of or maintained by IBM. Access to any such third party site is at the user's own risk and IBM is not responsible for the accuracy or reliability of any information, data, opinions, advice or statements made on these sites. IBM provides these links merely as a convenience and the inclusion of such links does not imply an endorsement.

Information in this presentation concerning non-IBM products was obtained from the suppliers of these products, published announcement material or other publicly available sources. IBM has not tested these products and cannot confirm the accuracy of performance, compatibility or any other claims related to non-IBM products. Questions on the capabilities of non-IBM products should be addressed to the suppliers of those products.

MB, GB and TB = 1,000,000, 1,000,000,000 and 1,000,000,000,000 bytes, respectively, when referring to storage capacity. Accessible capacity is less; up to 3GB is used in service partition. Actual storage capacity will vary based upon many factors and may be less than stated.

Performance is in Internal Throughput Rate (ITR) ratio based on measurements and projections using standard IBM benchmarks in a controlled environment. The actual throughput that any user will experience will depend on considerations such as the amount of multiprogramming in the user's job stream, the I/O configuration, the storage configuration and the workload processed. Therefore, no assurance can be given that an individual user will achieve throughput improvements equivalent to the performance ratios stated here

Maximum internal hard disk and memory capacities may require the replacement of any standard hard drives and/or memory and the population of all hard disk bays and memory slots with the largest currently supported drives available. When referring to variable speed CD-ROMs, CD-Rs, CD-RWs and DVDs, actual playback speed will vary and is often less than the maximum possible.

XSO03033-USEN-01